

# **COMPONENTS**<sub>TM</sub>

SINGLE HANDLE INWALL VALVE

#### **Features**

- · DZR brass construction
- · Leak-free 1/4 turn ceramic disc valve(s)
- 28139T-DR · Coordinate with your choice of Components spouts and handles for a personalized design
- (sold seperately)
- · Metal mounting hardware assures a secure installation
- · G 1/2" thead connection(s)
- · Includes wall bracket and mounting fasteners suitable for various wall types.

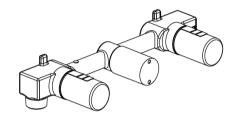
### Codes/Applicable Standards

Specified model meets or exceeds the following

· AS NZS 3718-2005

#### **Installation Notes**

Install this product according to the installation guide.



# **Specified Models**

SKU	Description	Color/Finish
28139T-DR	Dual Handle Inwall Valve	N/A

Note: For a full range of color finishes in your market please contact your local Kohler representative.

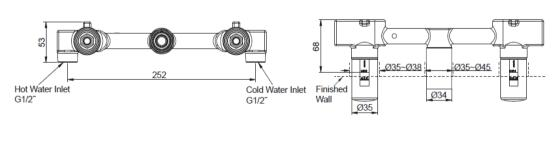
# **Required Accessories**

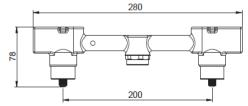
23888T-ND	Components Wall Mount Basin Spout - Ribbon	CP: Polished Chrome, BN: Brushed Nickel, BL: Matte Black*
23889T-ND	Components Wall Mount Basin Spout - Row	CP: Polished Chrome, BN: Brushed Nickel, BL: Matte Black*
23890T-ND	Components Wall Mount Basin Spout - Tube	CP: Polished Chrome, BN: Brushed Nickel, BL: Matte Black*
77981T-4	Components Wall Mount Dual Handles - Lever	CP: Polished Chrome, BN: Brushed Nickel, BL: Matte Black*
77981T-8	Components Wall Mount Dual Handles - Oyl	CP: Polished Chrome, BN: Brushed Nickel, BL: Matte Black*
77981T-9	Components Wall Mount Dual Handles - Industrial	CP: Polished Chrome, BN: Brushed Nickel, BL: Matte Black*

## **Product Diagram**

Dimensions are approximate

unit: mm





28139T-DR

<sup>\*</sup>BL launch date to be announced, CP & BN available now