Product

- Stance shower or bath mixer
- Stance shower and bath mixer with diverter



Kohler Code 45889A-CP 45888A-CP

Include Components

- In wall valve
- Trim Kit

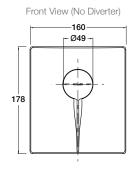
Features

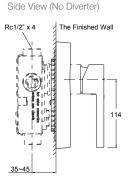
- Diverter version allows water to be delivered through a bath spout or shower.
- Polished chrome
- Metal construction
- 40mm ceramic disc valve
- Suitable for mains pressure only
- KOHLER finishes resist tarnishing and corrosion

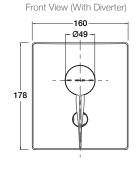
Related Products

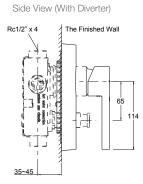
• Stance tapware

Technical Details









Installation Notes:

- Rc1/2" female inlets and outlets.
- Non-diverter version includes an Rc1/2" male plug.
- Optimum working pressure 300-500 kPa.
- Maximum hydrostatic pressure 800 kPa (This pressure may be exceeded only under test conditions).
- Maximum temperature 80°C.
- Where normal working pressure exceeds the maximum, pressure limiting valves should be installed.
- For optimum installation it is important that the valve is installed plumb on both horizontal and vertical planes.
- Inline filters should be used to protect tapware from debris that may be present within the plumbing.

