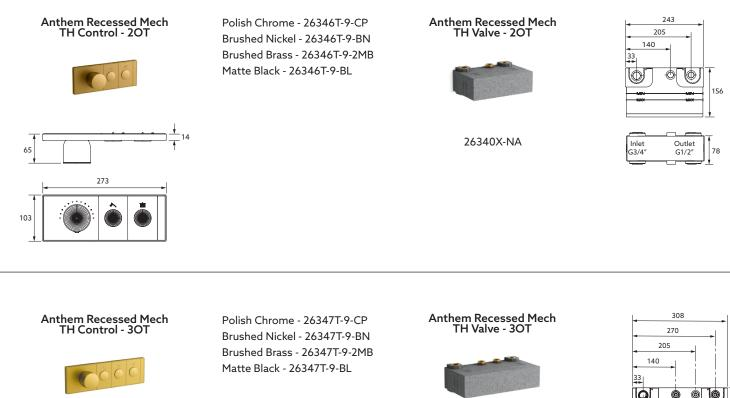
Anthem Multi-Outlet Thermostatic Valves & Controls

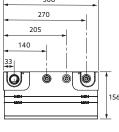
TAPWARE / SHOWER R - SHW

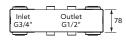


- Anthem thermostatic valves and controls feature advanced outlet regulation for independent access to each shower component.
- . Thermostatic technology allows to maintain a consistent temperature control for the ultimate shower experience.
- High-flow thermostatic mixing valve.
- G3/4" female inlets and G1/2" female oulets. .
- Anthem control panel includes a temperature control knob with integrated adjustable high-temperature limit stop and shower outlet on/off buttons that pop out for the adjustment of water flow.
- Low profile design with easy-to-clean water resistant casing.
- Anthem control panel trim is available in 4 colour finishes.
- Suitable for mains pressure.







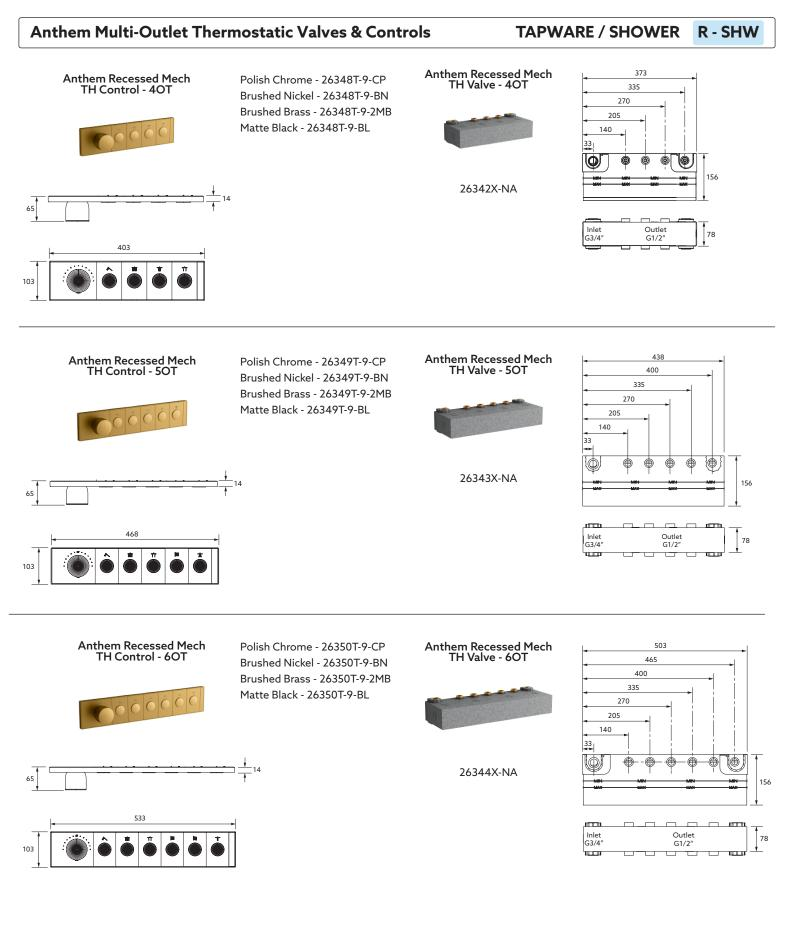




103

338





Installation notes:

- 1. All dimensions are in millimeters.
- 2. Optimum working pressure 300 ~ 500 kPa.
- 3. Inline filters should be used to protect tapware from debris that may be present within the plumbing.
- 4. All installations should comply with local plumbing codes and the relevant requirements of AS/NZS3500.

