Product

• Rêve 800mm wall hung basin

Kohler Code 5028K-00



Included Components

- Chrome overflow cover
- Wall fixing bolts and anchors

Features

- Centre tap hole
- Overflow outlet
- Vitreous china

Optional Accessories

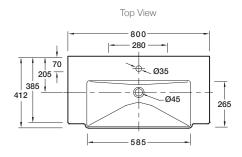
- Tapware
- Generic basin accessories

Related Products

• Rêve basins

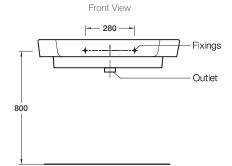
• Rêve toilets

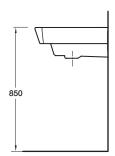
Technical Details



Weight: 25kg Approx

Side View





Installation Notes:

- For best results, the walls must be square, plumb and level.
- Basin must be secured using the supplied anchors and bolts.
- Wall bracing recommended for timber stud wall installations.